



# **700** SERIES

Janus International 700 SERIES
COUNTER SHUTTER is designed
for finished applications providing
security and beauty blended
with smooth, quiet, and effortless
operation. The 700 Series is
available in clear anodized aluminum,
22-gauge painted steel, or stainless
steel. The 700 Series Counter
Shutter offers a compact design
requiring minimal headroom and is
the perfect choice for pharmacies,
cafeterias, concession areas, ticket
counters, nurse/hospital desks,
and many more applications.

#### **STANDARD FEATURES:**

- Flat slats with 1- 1/2" high profile
- Steel end-locks
- Enclosed hood
- Slide bolt locks
- Aluminum angle bottom bar with weather seal
- 2-Year Limited Warranty
- Manual push up to 10'- 4" wide
- Five finishing options: white, gray, tan topcoats, and clear anodized aluminum, galvanized and stainless steel

40-year film integrity and a 35-year no-chalk/no-fade limited paint warranty.



Maximum 14' 4" x 10' 4"

Available in sizes up to  $40' \times 30'$ . Four finish options available: white, gray, tan topcoats and galvanized.



# Heavy-Duty Application

Ideal for pharmacies, cafeterias, concession areas, ticket counters, nurse/hospital desks, and many more applications.



## **OPTIONS**

>> Mounting:

Face of wall, between jamb above lintel or between jamb under lintel.

>> Sizes:

Up to 14'- 4" wide X 10'- 4" high.

>> Operation:

Manual push up or crank with handle.

> Locking:

Slide bolt locks, thumb turn lock or cylinder locks.

>> Powder Coating:

Available on all gauges flat or curved profile. Consult factory for available colors.



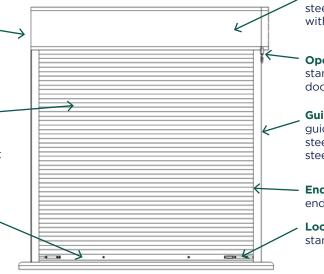
### **COUNTER SHUTTER 700**

MODELS 722 (22-GAUGE), 722A (ALUMINUM), 722S (STAINLESS STEEL)

**Drum/Axle Assembly** | Barrel fabricated from minimum 4-1/2" O.D. pipe, with 1" tension and drive shaft and provided with threated rings or lugs welded to barrel for curtain assembly. Springs to be oil tempered grease packed helical torsion type.

**Slats** | 1-1/2" flat slat clear anodized aluminum or 22-gauge galvanized steel with super durable polyester paint in white, gray or tan (powder coat optional) or 22-gauge stainless steel.

Bottom Bar | Extruded aluminum angle bottom bar standard for aluminum and steel doors, stainless steel angle is standard with stainless steel doors. Both available with bottom weather seal.



**Hoods** | Clear anodized aluminum hood is standard on aluminum and steel curtain, stainless steel hood with stainless curtain.

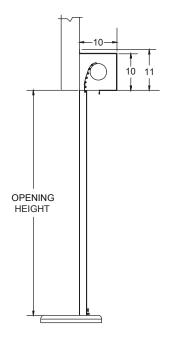
**Operation** | Manual push up standard up to 10'-4" wide, wider doors crank operation is standard.

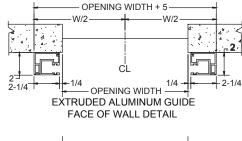
**Guides** | Extruded two piece aluminum guides standard for aluminum and steel doors, stainless steel with stainless steel doors.

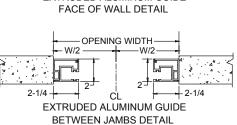
**Endlocks** | Steel endlocks each end of alternate slats.

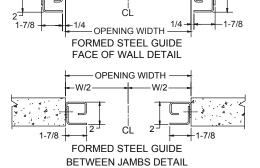
**Locks** | Dual slide bolt locks are standard; cylinder locks are optional.

### **SPECIFICATION DETAILS**










OPENING WIDTH + 4-1/4

W/2

-W/2-



1\_1/4

STANDARD FEATURES:

700 Series	Curtain	Color	Guides	<b>Bottom Bar</b>	Hood
Model 722	22-Gauge	Galvanized Steel	Aluminum	Aluminum	24-ga Steel
Model 722A	Aluminum	Clear Anodized	Aluminum	Aluminum	Aluminum
Model 722S	Stainless Steel	#4 Finish	Stainless Steel	Stainless Steel	Stainless Steel

2024-02

22-GAUGE STEEL FLAT SLAT